

Major Road:EMILY CARR DRIVEMinor Road:LOHBRUNNER RD WMunicipality:District of Saanich

File Name: Emily Carr Drive And Lohbrunner Road West - March 2023.xlsx

 Location #:
 TIN000951

 Count ID:
 2023019

 Date:
 March 2, 2023

Day-of-week: Thursday

Intersection Type: 3-leg
Signalized: No

Weather: Scattered showers, Partly cloudy, 9°

Vehicle Classification: Car, Trucks, Pedestrian, Bikes

Time of Day	Start	End	Duration
AM	07:30	09:30	02:00
MD	-	-	-
PM	14:00	18:00	04:00
Total	07:30	18:00	06:00

Notes

Comments

Emily Carr Drive And Lohbrunner Road West

- ... - TMC

Thu Mar 2, 2023

Full Length (7:30 AM-9:30 AM, 2 PM-6 PM) All Classes (Motorcycles, Lights, Single-Unit Trucks, Articulated Trucks, Buses, Pedestrians, Bicycles on Road, Bicycles on Crosswalk)

All Movements

ID: 1045647, Location: 48.494175, -123.368129,

Site Code: TIN000951



McElhanney

Provided by: McElhanney Kamloops 710 Laval Crescent, Kamloops, BC, V2C5P3, CA

Leg	Emily (Lohbrun		/est			Emily Ca					Sidewalk	Only	
Direction	Southbo	ound				Westbou	nd				Northbou	ınd				Eastbound	i	
Time	T	L	U	App	Ped*	R	L	U	App	Ped*	R	T	U	App	Ped*	App	Ped*	
2023-03-02 7:30A		0	0	8	0	4	1	0	5	0	0	10	0	10	0	0	0	23
7:45A	M 12	0	0	12	3	9	0	0	9	0	2	15	0	17	2	0	2	38
Hourly Tot	al 20	0	0	20	3	13	1	0	14	0	2	25	0	27	2	0	2	61
8:00A			0	21	3	5	0	0	5	0	0	14	0	14	0	0	3	40
8:15A	M 16	2	0	18	4	10	2	0	12	0	0	30	0	30	1	0	6	60
8:30A			0	34	2		0	0	4	0	2	38	0	40	0	0	0	78
8:45A	M 23	3	0	26	2	4	3	0	7	0	2	24	0	26	1	0	1	59
Hourly Tot	al 92	7	0	99	11	23	5	0	28	0	4	106	0	110	2	0	10	237
9:00A	M 16	2	0	18	1	6	2	0	8	0	0	12	0	12	0	0	0	38
9:15A	M 17	1	0	18	1	1	2	0	3	1	2	13	0	15	0	0	4	36
9:30A	M 0	0	0	0	0	0	0	0	0	0	0	0	0	0	0	0	0	0
Hourly Tot	al 33	3	0	36	2	7	4	0	11	1	2	25	0	27	0	0	4	74
2:00P	M 19	7	0	26	6	4	1	0	5	0	1	16	0	17	1	0	7	48
2:15P	M 13	1	0	14	5	5	3	0	8	0	2	13	0	15	3	0	5	37
2:30P	М 36	8	0	44	1	2	0	0	2	1	3	15	0	18	1	0	1	64
2:45P	M 25	5	0	30	0	2	0	0	2	0	2	30	0	32	0	0	0	64
Hourly Tot	al 93	21	0	114	12	13	4	0	17	1	8	74	0	82	5	0	13	213
3:00P	M 22	4	0	26	5	1	0	0	1	0	0	9	0	9	1	0	3	36
3:15P	M 34	6	0	40	0	4	2	0	6	1	0	27	0	27	0	0	5	73
3:30P	M 29	3	0	32	1	3	0	0	3	0	3	20	0	23	0	0	3	58
3:45P	M 16	4	0	20	7	2	2	0	4	4	3	23	0	26	4	0	4	50
Hourly Tot	al 101	. 17	0	118	13	10	4	0	14	5	6	79	0	85	5	0	15	217
4:00P	M 14	. 3	0	17	0	1	2	0	3	0	0	27	0	27	0	0	0	47
4:15P	M 13	6	0	19	1	1	3	0	4	2	2	25	0	27	2	0	5	50
4:30P	M 21	. 3	0	24	0	0	3	0	3	0	3	21	0	24	0	0	3	51
4:45P	M 15	4	0	19	0	4	10	0	14	0	4	21	0	25	0	0	1	58
Hourly Tot	al 63	16	0	79	1	6	18	0	24	2	9	94	0	103	2	0	9	206
5:00P	M 16	7	0	23	0	1	1	0	2	0	0	26	0	26	0	0	3	51
5:15P	M 14	4	0	18	2	0	0	0	0	0	3	16	0	19	0	0	4	37
5:30P	M 12	6	0	18	4	3	0	0	3	0	0	12	0	12	0	0	4	33
5:45P	М 9	2	0	11	0	2	2	0	4	2	2	19	0	21	0	0	2	36
Hourly Tot	al 51	19	0	70	6	6	3	0	9	2	5	73	0	78	0	0	13	157
Tot	al 453	83	0	536	48	78	39	0	117	11	36	476	0	512	16	0	66	1165
% Approac	_		0%	_	_	66.7%		0%	_	-	7.0%	93.0%	0%	_	_	_	-	-
% Tot	_	7.1%	0%	46.0%	-	6.7%	3.3%	0%	10.0%	-	3.1%	40.9%	0%	43.9%	-	0%	-	-
Motorcycle			0	1	-	0	0	0	0	-	0	1		1	_	0	-	2
% Motorcycle				0.2%	_	0%	0%		0%	_	0%	0.2%		0.2%	_	-	-	0.2%
Ligh			0	506	_	74	37	0	111	_	32	447		479	_	0	-	1096
% Ligh		92.8%			_		94.9%			_	88.9%	93.9%		93.6%	_	_	_	94.1%
Single-Unit Truck	_		0	2	_	0	1	0	1	_	1	8		9	_	0	-	12
% Single-Unit Truck				0.4%	_	0%	2.6%		0.9%	_	2.8%	1.7%		1.8%		-	_	1.0%
Articulated Truck			0	2	-	0	0	0	0.570	_	0	2		2	-	0	-	4
% Articulated Truck	_			0.4%	_	0%	0%		0%		0%	0.4%		0.4%		-	_	0.3%
Bus			0	16		1	0	0	1		0	15		15		0		32
% Bus				3.0%		1.3%	0%		0.9%		0%	3.2%		2.9%		-	_	2.7%
Bicycles on Roa			0	9		3	1	0	4		3	3.270		6		0		19
% Bicycles on Roa				1.7%		3.8%	2.6%		3.4%		8.3%	0.6%		1.2%		-		1.6%
Pedestria			-	1.7 /0	48		2.070	-	-	11	0.570	-		- 1.270	16	_	66	1.070
% Pedestria			-		100%					100%	_				100%	_	100%	_
/0 1 edestilai	10		_		100/0					100/0					100/0		100/0	

Leg	Emily Carr	Lohbrunner l			Emily Carr I	Or		Sidewalk (
Direction	Southbound	l				Westbound					Northbound					Eastbound		
Time	T	L	U	App	Ped*	R	L	U	App	Ped*	R	T	U	App	Ped*	App	Ped*	Int
Bicycles on Crosswalk	-	-	-	-	0	-	-	-	-	0	-	-	-	-	0	-	0	
% Bicycles on Crosswalk	-	-	-	-	0%	-	-	-	-	0%	-	-	-	-	0%	-	0%	-

^{*}Pedestrians and Bicycles on Crosswalk. L: Left, R: Right, T: Thru, U: U-Turn

Emily Carr Drive And Lohbrunner Road West -

... - TMC

Thu Mar 2, 2023 Full Length (7:30 AM-9:30 AM, 2 PM-6 PM) All Classes (Motorcycles, Lights, Single-Unit Trucks, Articulated Trucks, Buses, Pedestrians, Bicycles on Road, Bicycles on Crosswalk) All Movements

ID: 1045647, Location: 48.494175, -123.368129,

31

Site Code: TIN000951

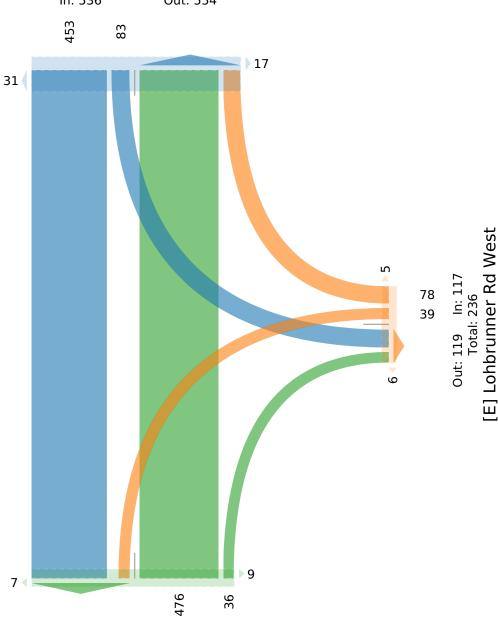


McElhanney

Provided by: McElhanney Kamloops 710 Laval Crescent, Kamloops, BC, V2C5P3, CA

[N] Emily Carr Dr

Total: 1090 In: 536 Out: 554



Out: 492 In: 512 Total: 1004 [S] Emily Carr Dr

[W] Sidewalk Only

Emily Carr Drive And Lohbrunner Road West

- ... - TMC

Thu Mar 2, 2023

AM Peak (8 AM - 9 AM) - Overall Peak Hour All Classes (Motorcycles, Lights, Single-Unit Trucks, Articulated Trucks, Buses, Pedestrians, Bicycles on Road, Bicycles on Crosswalk)

All Movements

ID: 1045647, Location: 48.494175, -123.368129,

Site Code: TIN000951



McElhanney

Provided by: McElhanney Kamloops 710 Laval Crescent, Kamloops, BC, V2C5P3, CA

Leg	Emily Ca	arr Dr				Lohbruni	ner Rd V	Vest			Emily C	arr Dr				Sidewalk	Only	
Direction	Southbou	ınd				Westbou	nd				Northbo	und				Eastbound	l	
Time	Т	L	U	App	Ped*	R	L	U	App	Ped*	R	T	U	App	Ped*	Арр	Ped*	Int
2023-03-02 8:00AM	20	1	0	21	3	5	0	0	5	0	0	14	0	14	0	0	3	40
8:15AM	16	2	0	18	4	10	2	0	12	0	0	30	0	30	1	0	6	60
8:30AM	33	1	0	34	2	4	0	0	4	0	2	38	0	40	0	0	0	78
8:45AM	23	3	0	26	2	4	3	0	7	0	2	24	0	26	1	0	1	59
Total	92	7	0	99	11	23	5	0	28	0	4	106	0	110	2	0	10	23
% Approach	92.9%	7.1%	0%	-	-	82.1%	17.9%	0%	-	-	3.6%	96.4%	0%	-	-	-	-	
% Total	38.8%	3.0%	0%	41.8%	-	9.7%	2.1%	0%	11.8%	-	1.7%	44.7%	0%	46.4%	-	0%	-	
PHF	0.697	0.583	-	0.728	-	0.714	0.417	-	0.694	-	0.500	0.697	-	0.688	-	-	-	0.750
Motorcycles	1	0	0	1	-	0	0	0	0	-	0	0	0	0	-	0	-	
% Motorcycles	1.1%	0%	0%	1.0%	-	0%	0%	0%	0%	-	0%	0%	0%	0%	-	-	-	0.4%
Lights	85	6	0	91	-	20	5	0	25	-	4	101	0	105	-	0	-	22
% Lights	92.4%	85.7%	0%	91.9%	-	87.0%	100%	0%	89.3%	-	100%	95.3%	0%	95.5%	-	-	-	93.2%
Single-Unit Trucks	1	0	0	1	-	0	0	0	0	-	0	1	0	1	-	0	-	:
% Single-Unit Trucks	1.1%	0%	0%	1.0%	-	0%	0%	0%	0%	-	0%	0.9%	0%	0.9%	-	-	-	0.8%
Articulated Trucks	2	0	0	2	-	0	0	0	0	-	0	0	0	0	-	0	-	
% Articulated Trucks	2.2%	0%	0%	2.0%	-	0%	0%	0%	0%	-	0%	0%	0%	0%	-	-	-	0.8%
Buses	3	1	0	4	-	0	0	0	0	-	0	4	0	4	-	0	-	
% Buses	3.3%	14.3%	0%	4.0%	-	0%	0%	0%	0%	-	0%	3.8%	0%	3.6%	-	-	-	3.4%
Bicycles on Road	0	0	0	0	-	3	0	0	3	-	0	0	0	0	-	0	-	3
% Bicycles on Road	0%	0%	0%	0%	-	13.0%	0%	0%	10.7%	-	0%	0%	0%	0%	-	-	-	1.3%
Pedestrians	-	-	-	-	11	-	-	-	-	0	-	-	-	-	2	-	10	
% Pedestrians	-	-	-	-	100%	-	-	-	-	-	-	-	-	-	100%	-	100%	
Bicycles on Crosswalk	-	-	-	-	0	-	-	-	-	0	-	-	-	-	0	-	0	
% Bicycles on Crosswalk	-	-	-	-	0%	-	-	-	-	-	-	-	-	-	0%	-	0%	

^{*}Pedestrians and Bicycles on Crosswalk. L: Left, R: Right, T: Thru, U: U-Turn

Emily Carr Drive And Lohbrunner Road West -... - TMC

Thu Mar 2, 2023

AM Peak (8 AM - 9 AM) - Overall Peak Hour All Classes (Motorcycles, Lights, Single-Unit Trucks, Articulated Trucks, Buses, Pedestrians, Bicycles on Road, Bicycles on Crosswalk) All Movements

ID: 1045647, Location: 48.494175, -123.368129,

Site Code: TIN000951



McElhanney

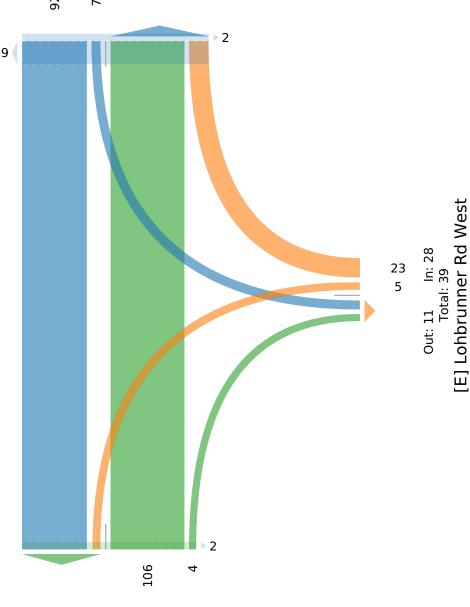
Provided by: McElhanney Kamloops 710 Laval Crescent, Kamloops, BC, V2C5P3, CA

[N] Emily Carr Dr

Total: 228

In: 99 Out: 129

92



[W] Sidewalk Only

Out: 97 In: 110 Total: 207 [S] Emily Carr Dr

5 of 7

Emily Carr Drive And Lohbrunner Road West

- ... - TMC

Thu Mar 2, 2023 PM Peak (2:30 PM - 3:30 PM) All Classes (Motorcycles, Lights, Single-Unit Trucks, Articulated Trucks, Buses, Pedestrians, Bicycles on Road, Bicycles on Crosswalk) All Movements

ID: 1045647, Location: 48.494175, -123.368129,

Site Code: TIN000951



McElhanney

Provided by: McElhanney Kamloops 710 Laval Crescent, Kamloops, BC, V2C5P3, CA

Leg	Emily C	arr Dr				Lohbruni	ner Rd V	Vest			Emily C	arr Dr				Sidewalk (Only	
Direction	Southbo	und				Westbou	nd				Northbo	und				Eastbound		1
Time	T	L	U	App	Ped*	R	L	U	App	Ped*	R	T	U	App	Ped*	App	Ped*	Int
2023-03-02 2:30PM	36	8	0	44	1	2	0	0	2	1	3	15	0	18	1	0	1	64
2:45PM	25	5	0	30	0	2	0	0	2	0	2	30	0	32	0	0	0	64
3:00PM	22	4	0	26	5	1	0	0	1	0	0	9	0	9	1	0	3	36
3:15PM	34	6	0	40	0	4	2	0	6	1	0	27	0	27	0	0	5	73
Total	117	23	0	140	6	9	2	0	11	2	5	81	0	86	2	0	9	237
% Approach	83.6%	16.4%	0%	-	-	81.8%	18.2%	0%	-	-	5.8%	94.2%	0%	-	-	-	-	-
% Total	49.4%	9.7%	0%	59.1%	-	3.8%	0.8%	0%	4.6%	-	2.1%	34.2%	0%	36.3%	-	0%	-	-
PHF	0.806	0.875	-	0.815	-	0.563	0.250	-	0.500	-	0.417	0.667	-	0.664	-	-	-	0.817
Motorcycles	0	0	0	0	-	0	0	0	0	-	0	0	0	0	-	0	-	0
% Motorcycles	0%	0%	0%	0%	-	0%	0%	0%	0%	-	0%	0%	0%	0%	-	-	-	0%
Lights	114	21	0	135	-	9	1	0	10	-	5	78	0	83	-	0	-	228
% Lights	97.4%	91.3%	0%	96.4%	-	100%	50.0%	0%	90.9%	-	100%	96.3%	0%	96.5%	-	-	-	96.2%
Single-Unit Trucks	0	0	0	0	-	0	0	0	0	-	0	0	0	0	-	0	-	0
% Single-Unit Trucks	0%	0%	0%	0%	-	0%	0%	0%	0%	-	0%	0%	0%	0%	-	-	-	0%
Articulated Trucks	0	0	0	0	-	0	0	0	0	-	0	0	0	0	-	0	-	0
% Articulated Trucks	0%	0%	0%	0%	-	0%	0%	0%	0%	-	0%	0%	0%	0%	-	-	-	0%
Buses	2	0	0	2	-	0	0	0	0	-	0	2	0	2	-	0	-	4
% Buses	1.7%	0%	0%	1.4%	-	0%	0%	0%	0%	-	0%	2.5%	0%	2.3%	-	-	-	1.7%
Bicycles on Road	1	2	0	3	-	0	1	0	1	-	0	1	0	1	-	0	-	5
% Bicycles on Road	0.9%	8.7%	0%	2.1%	-	0%	50.0%	0%	9.1%	-	0%	1.2%	0%	1.2%	-	-	-	2.1%
Pedestrians	-	-	-	-	6	-	-	-	-	2	-	-	-	-	2	-	9	
% Pedestrians	-	-	-	-	100%	-	-	-	-	100%	-	-	-	-	100%	-	100%	
Bicycles on Crosswalk	-	-	-	-	0	-	-	-	-	0	-	-	-	-	0	-	0	
% Bicycles on Crosswalk	-	-	-	-	0%	-	-	-	-	0%	-	-	-	-	0%	-	0%	

^{*}Pedestrians and Bicycles on Crosswalk. L: Left, R: Right, T: Thru, U: U-Turn

Emily Carr Drive And Lohbrunner Road West -

... - TMC

Thu Mar 2, 2023 PM Peak (2:30 PM - 3:30 PM) All Classes (Motorcycles, Lights, Single-Unit Trucks, Articulated Trucks, Buses, Pedestrians, Bicycles on Road, Bicycles on Crosswalk) All Movements

ID: 1045647, Location: 48.494175, -123.368129,

Site Code: TIN000951



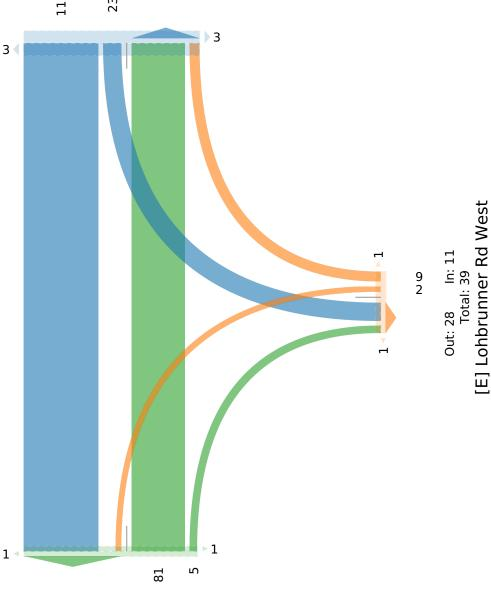
McElhanney

Provided by: McElhanney Kamloops 710 Laval Crescent, Kamloops, BC, V2C5P3, CA

[N] Emily Carr Dr

Total: 230 In: 140 Out: 90





9

Out: 119

In: 86

Total: 205

[S] Emily Carr Dr